Quantum





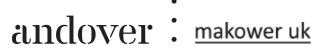
Bakula Quilt designed by: **Giucy Giuce**

Quilt Size: 88" x 88"

andoverfabrics.com

About Quantum

I have spent most of my time as a quilter in search of a fabric collection that encompasses all the things I love to work with: deeply saturated hues with pops of bright color, and designs that play well both when cut into small pieces and large ones. The designs are a mix of delicate line work and razor sharp edges against clean curves and lines that intersect infinitely. - Giucy Giuce



Free Pattern Download Available

1384 Broadway New York, NY 10018 Tel. (800) 223-5678 • andoverfabrics.com

Bakula Quilt



Introducing Andover Fabrics new collection: **QUANTUM** by Giucy Giuce Quilt designed by Giucy Giuce

Quilt finishes 88" x 88" 4 Blocks: 28" x 28"

Popular with quiltmakers for decades, pieced Flying Geese dart in all directions around the generous-size blocks made with contemporary prints. The neutral setting fabrics allow the Flying Geese to take prominence.

Cutting Directions

Note: Read assembly directions before cutting patches. All measurements are cut sizes and include $\frac{1}{4}$ " seam allowances. A fat $\frac{1}{8}$ is a 9" x 20"-22" cut of fabric. A fat $\frac{1}{4}$ is an 18" x 20"-22" cut. WOF designates the width of fabric from selvedge to selvedge

Fabric A	Fussy-cut (2) squares 20½" x 20½",
	centering the motifs

Fabric B	Fussy-cut (2) squares $20\frac{1}{2}$ " x $20\frac{1}{2}$ ",
	centering the motifs

Fabric C	Fussy-cut (4) strips 4½" x 28½"
	Fussy-cut (4) strips 4½" x 20½"
	Cut (1) square $4\frac{1}{2}$ " x $4\frac{1}{2}$ "

Fabric D	Fussy-cut (4) strips 4½" x 28½"
	Fussy-cut (4) strips 4½" x 20½"

Fabric E	Cut (8) rectangles10½" x 28½"
	Cut (4) squares $10\frac{1}{2}$ " x $10\frac{1}{2}$ "
	Cut (456) squares 2½" x 2½"

Fabric F Cut (10) strips $2\frac{1}{2}$ " x WOF for binding

Fabric G Cut (4) squares 4½" x 4½"

Fabric H Cut (4) squares 4½" x 4½"

Fabric Requirements			
	-	Yardage	Fabric
Fabric A	blocks	1 panel (3/3 yard) 8955-L
Fabric B	blocks	1 panel (3/3 yard) 8955-N
Fabric C	blocks	1½ yards	8956-L
Fabric D	blocks	1½ yards	8956-N
Fabric E	border	4½ yards	8958-C
Fabric F	binding	¾ yard	8959-MC
Fabric G	setting	fat 1/8 yard	8963-N
Fabric H	setting	fat 1/8 yard	8964-C
3 Darks	F.G.	fat ¼ yard each 8961-G 8961	L-T 8962-G
4 Greens	F.G. 8960-G	fat ¼ yard each 8963-G 8964	1-G 8964-T
10 Fat ½s	F.G. 8957-O 8960-E 8962-R	fat 1/8 yard each *8957-R 8958 8960-Y 8963 8963-E	
4 Fat 1/8s	F.G. 8957-G	fat 1/8 yard eac 8960-T 8963	
Backing		8 yards	8957-R

3 Darks	From each:
---------	------------

Cut (16) rectangles $2\frac{1}{2}$ " x $4\frac{1}{2}$ "

4 Greens From each:

Cut (14) rectangles $2\frac{1}{2}$ " x $4\frac{1}{2}$ "

10 Fat ½s From each:

Cut (10) rectangles $2\frac{1}{2}$ " x $4\frac{1}{2}$ "

4 Fat ½s From each:

Cut (6) rectangles $2\frac{1}{2}$ " x $4\frac{1}{2}$ "

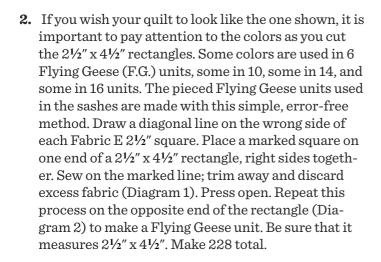
Backing Cut (3) panels 32" x 95", pieced to fit quilt

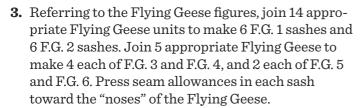
top with overlap on all sides

Bakula Quilt

Making the Quilt

1. Referring to the Quilt Diagram, sew shorter Fabric C strips to sides of the A squares. Sew longer Fabric C strips to the top and bottom. Likewise, sew Fabric D strips to the Fabric B squares. The blocks should measure 28½" square. Set aside.





4. Refer to the Quilt Diagram for the remaining directions. On a large flat surface, lay out the parts in 7 rows as shown, paying careful attention to the orientation of the Flying Geese sashes and the rotation of the Fabric A and B motifs in the blocks. Take note of how the Flying Geese sashes surround the C, G, and H 41/2" squares. Once you are satisfied with the arrangement, join the parts into rows. Press seam allowances away from the Flying Geese. Join the rows.

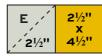





Diagram 1

Diagram 2



F.G. 1 - Make 6



F.G. 2 - Make 6





F.G. 3 - Make 4 F.G. 4 - Make 4





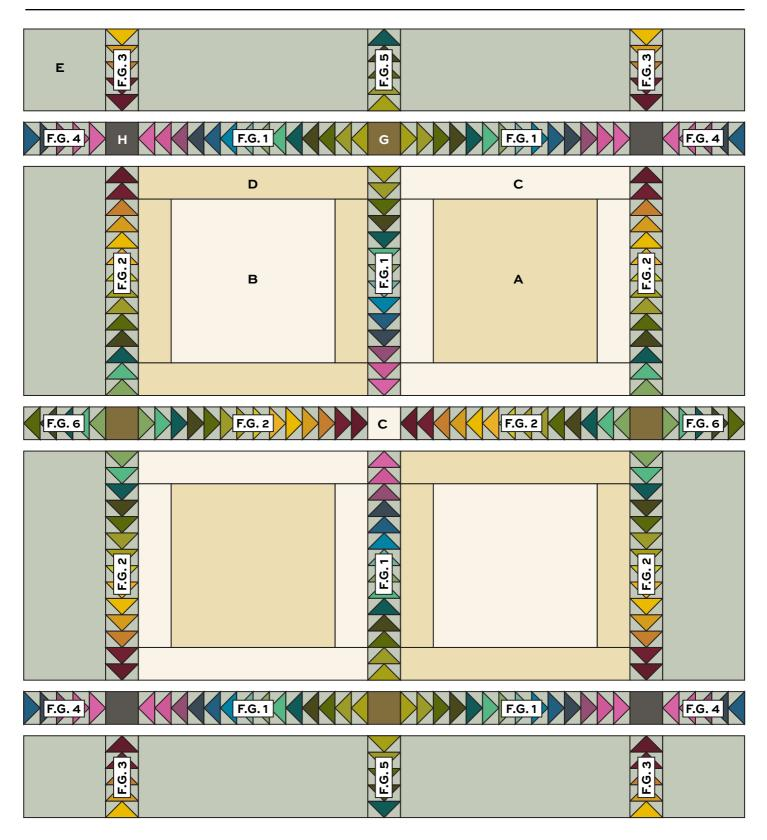
F.G. 5 - Make 2

F.G. 6 - Make 2

Finishing the Quilt

5. Layer the guilt with batting and backing and baste. Quilt in the ditch around sashes, block patches, and Flying Geese. Quilt around the printed motifs in the blocks. Quilt Fabric E patches as you wish. Bind to finish the quilt.

Bakula Quilt



Quilt Diagram

Quantum BY GIUCY GIUCE





Free Pattern Download Available

1384 Broadway New York, NY 10018 Tel. (800) 223-5678 • andoverfabrics.com