
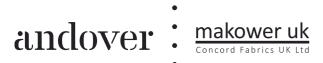
# Scribbles



BY ANDOVER FABRICS



Scribbles and Shadows Quilt designed by: **Tiffany Hayes**Quilt Size: **68"** x **85"** • andoverfabrics.com



#### Free Pattern Download Available

1384 Broadway New York, NY 10018 Tel. (800) 223-5678 • andoverfabrics.com

# **Scribbles and Shadows Quilt**



Introducing Andover Fabrics new collection: **SCRIBBLES** by Andover Fabrics Quilt designed by Tiffany Hayes

Quilt finishes 68" x 85" 80 Blocks: 8½" x 8½" finished

Stack the blocks in color-wheel order, or arrange them in any design that appeals to your creativity. Easy enough for a beginning quilter, this charming project is perfect for a twin-bed topper or throw.

| Fabric Requirements                  |         |         |                 |         |
|--------------------------------------|---------|---------|-----------------|---------|
|                                      | -       |         | Yardage         | Fabric  |
| Fabric A                             | *blocks |         | 2½ yards        | 8889-K  |
| Fabric B                             | blocks  |         | 1¾ yards        | 8889-WW |
| 20 Fat <sup>1</sup> / <sub>4</sub> s | blocks  |         | fat ¼ yard each |         |
| 8889-B3                              |         | 8889-B4 | 8889-E          | 8889-E1 |
| 8889-O1 8889-                        |         | 8889-O2 | 8889-P1         | 8889-P2 |
| 8889-P3                              |         | 8889-P4 | 8889-P7         | 8889-P8 |
| 8889-R2                              |         | 8889-R3 | 8889-T          | 8889-T1 |
| 8889-V1                              |         | 8889-V2 | 8889-Y          | 8889-Y1 |
| Backing                              |         |         | 5 yards         | 8889-C2 |
| *includes binding                    |         |         |                 |         |

## **Cutting Directions**

**Note:** Read assembly directions before cutting patches. All measurements are cut sizes and include 1/4" seam allowances. A fat 1/4 is an 18" x 20"-22" cut. WOF designates the width of fabric from selvedge to selvedge (approximately 42" wide).

#### Fabric A

Cut (80) squares 51/8", cut in half diagonally to make 160 half-square triangles

#### Fabric B

Cut (8) strips 2½" x WOF for binding Cut (80) squares 5⅓", cut in half diagonally to make 160 half-square triangles

#### 20 Fat 1/4s From each:

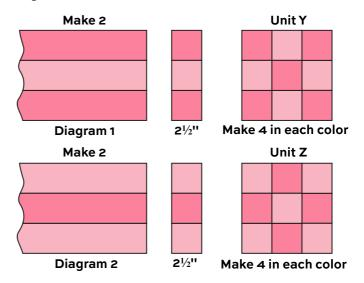
Cut (6) strips 2½" x 18"

#### **Backing**

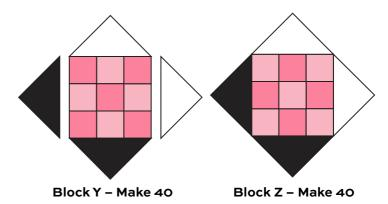
Cut (2) panels  $37'' \times 90''$ , pieced to fit quilt top with overlap on all sides

### **Making the Quilt**

1. The blocks are made with 10 different color combinations: In each combination, one fabric is lighter and one is darker of the same color. Refer to the Quilt Diagram to divide the 18" strips into 10 combinations. Sew a lighter strip between 2 darker strips to make a band (Diagram 1). Make 2 bands like this. Sew a darker strip between 2 lighter strips (Diagram 2). Make 2 bands like this. Press all seam allowances toward the darker fabric. Cut each band into 6 segments that are 2½" wide (12 segments of each kind). Repeat these steps with each of the 10 color combinations.



**2.** Referring to the Unit Y and Unit Z diagrams, join the segments to make 4 of each kind of unit. Repeat these steps with each color combination.




# **Scribbles and Shadows Quilt**

- **3.** Sew 2 Fabric A triangles to adjacent sides of each unit. Sew Fabric B triangles to remaining sides as shown in the block diagrams. The block should measure 9" x 9". Make 40 Block Y and 40 Block Z.
- **4.** Referring to the Quilt Diagram, arrange the blocks in 10 rows of 8 blocks each, alternating Y and Z Blocks as shown. Join the blocks in rows, and then join the rows.

### **Finishing the Quilt**

**5.** Layer the quilt with batting and backing and baste. Quilt in the ditch around block patches, or quilt an overall motif across the quilt. Bind to finish the quilt.



**Quilt Diagram** 

# Scribbles BY ANDOVER FABRICS





1384 Broadway New York, NY 10018 Tel. (800) 223-5678 • andoverfabrics.com andover: makower uk