Buzzin' Around

KIM SCHAEFER





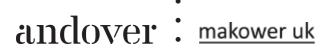
Buzzin' Around Quilt designed by **Kim Schaefer**

Quilt Size: **62" x 62"**

andoverfabrics.com

About Buzzin' Around

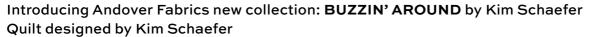
Whimsical butterflies intermingle with cute ladybugs and beetles in this adorable new collection by Kim Schaefer. This collection is filled with sweet little critters! Chock full of terrific coordinating prints in beautiful colors, this collection calls to mind a summer picnic on a perfect day in June.



Free Pattern Download Available

1384 Broadway New York, NY 10018 Tel. (800) 223-5678 • andoverfabrics.com

Buzzin' Around Quilt





Quilt finishes 62" x 62" 13 Block Y: 8" x 8" 12 Block Z: 8" x 8"

What fun to identify these stylized critters on a quilt sure to please! Bright and colorful and the perfect size for napping under, the quilt is made with the bug novelty print as the focus. Easy-to-piece borders surround the creepy-crawlies and flying insects.

Cutting Directions

Note: Read assembly directions before cutting patches. All measurements are cut sizes and include \(^1/4\)" seam allowances. A fat \(^1/8\) is a 9" x 20"-22" cut of fabric. A fat \(^1/4\) is an 18" x 20"-22" cut. Borders are cut the exact lengths required plus \(^1/4\)" seam allowances. WOF designates the width of fabric from selvedge to selvedge (approximately 42" wide).

Fabric B	Fussy-cut (4) squares $3\frac{1}{2}$ "
	(center a large butterfly in each)

Fabric C Cut (6) strips $3\frac{1}{2}$ " x WOF, pieced to make the following:

(4) borders $3\frac{1}{2}$ " x $50\frac{1}{2}$ "

Fabric D Fussy-cut (4) squares $3\frac{1}{2}$ "

Fabric E Cut (5) strips $2\frac{1}{2}$ " x WOF, pieced to make the following:

(2) top/bottom borders 2½" x 50½" (2) side borders 2½" x 46½"

Fabric F Cut (24) strips 2" x 8½" Cut (24) strips 2" x 5½"

Fabric G Cut (26) strips 2" x 8½" Cut (26) strips 2" x 5½"

Fabric H Cut (6) strips $3\frac{1}{2}$ " x WOF, pieced to make the following:

(2) top/bottom borders 3½" x 62½" (2) side borders 3½" x 56½"

Fabric I Cut (7) strips 2½" x WOF for binding

12 Prints From each:

Cut (6-7) rectangles $2\frac{1}{2}$ " x $3\frac{1}{2}$ " (80 total)

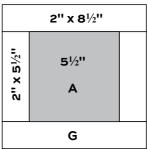
Backing Cut (2) panels 40" x 78", pieced to fit quilt top with overlap on all sides

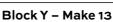
Fabric Requirements

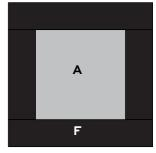
		Yarda	Fabric		
Fabric A	blocks	1 pane	1 panel (3/3 yard)		
Fabric B	corner squar	es fat 1/8	fat 1/8 yard		
Fabric C	border	3/4 yar	¾ yard		
Fabric D	corner squar	es fat 1/8	9383-G		
Fabric E	border	½ yard		9383-Y	
Fabric F	block frames	ek frames ¾ yard			
Fabric G	block frames	block frames ¾ yard			
Fabric H	border	3/4 yar	d	9384-X	
Fabric I	binding	5∕8 yar	5/8 yard		
12 Prints	border	fat 1/8	fat 1/8 yard each		
	9382-E	9382-G	9382-T	9382-Y	
	9385-E	9385-G	*9385-O	9385-T	
	9386-E	9386-G	9386-O	9386-T	
Backing		4 yar	9385-O		

Making the Quilt

1. When cutting the Fabric A squares, center each insect and be sure the printed "frame" is even all around the creature. Referring to the Block Y and Block Z diagrams, sew G or F strips to each A square. Make 13 Block Y and 12 Block Z.







Block Z - Make 12

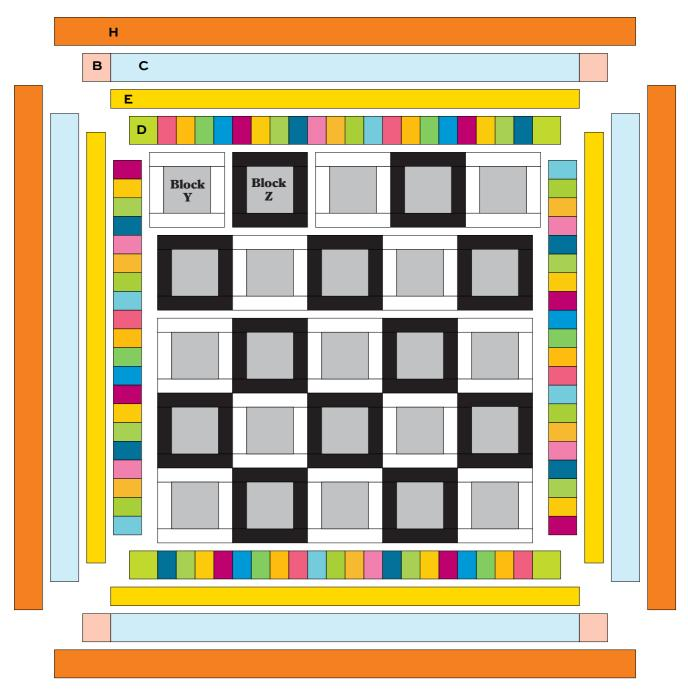
- **2.** Referring to the Quilt Diagram, arrange the blocks alternately as shown to make 5 horizontal rows of 5 blocks each. Once you are satisfied with the arrangement, join the blocks into rows, and then join the rows.
- **3.** Join 20 rectangles from the 12 prints to make a pieced border. Repeat to make 4 borders. Sew 2 of the borders to opposite sides of the quilt. Join Fabric D squares to ends of remaining borders. Sew to the top and bottom.

Buzzin' Around Quilt

- **4.** Sew Fabric E borders to the sides and then to the top and bottom.
- **5.** Sew 2 Fabric C borders to sides of the quilt. Join Fabric B squares to ends of remaining Fabric C borders. Sew to the top and bottom.
- **6.** Join Fabric H borders to the quilt.

Finishing the Quilt

7. Layer the quilt with batting and backing and baste. Quilt in the ditch around borders and block patches. Quilt around the printed motifs in the blocks. Bind to finish the quilt.



Quilt Diagram

Buzzin' Around

KIM SCHAEFER





9380-L*

1384 Broadway New York, NY 10018 Tel. (800) 223-5678 • andoverfabrics.com

